# **Specification of Thermoelectric Module**TETC1-26318

#### **Description**

The 263 couples, 50 mm × 50 mm size single module is made of selected high performance ingot and fabricated by our unique "soft" processes to achieve superior cooling/heating performance. The module is able to run million thermal cycles in 70 °C temperature change range with less 3% degrading. It is good for the need of frequently cooling and heating applications. If higher operation or processing temperature is required, please specify, we can design and manufacture the custom made module according to your special requirements.

#### **Features**

- No moving parts, no noise, and solid-state
- Compact structure, small in size, light in weight
- Environmental friendly
- RoHS compliant
- Precise temperature control
- Exceptionally reliable in quality, high performance

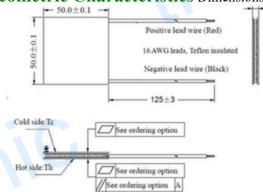
### **Application**

- Food and beverage service refrigerator
- Portable cooler box for cars
- Liquid cooling
- Temperature stabilizer
- CPU cooler and scientific instrument
- Photonic and medical systems

#### **Performance Specification Sheet**

Th(°C)	27	50	Hot side temperature at environment: dry air, N <sub>2</sub>		
DT <sub>max</sub> (°C)	74	83	Temperature Difference between cold and hot side of the module when cooling capacity is zero at cold side		
U <sub>max</sub> (Voltage)	33.9	36.6	Voltage applied to the module at DT <sub>max</sub>		
I <sub>max(</sub> amps)	17.5	17.5	DC current through the modules at DT <sub>max</sub>		
Q <sub>Cmax</sub> (Watts)	385.5	415.1	Cooling capacity at cold side of the module under DT=0 °C		
AC resistance(ohms)	1.45	1.56	The module resistance is tested under AC		
Tolerance (%)	± 10		For thermal and electricity parameters		

#### Geometric Characteristics Dimensions in millimeters



# **Manufacturing Options**

A. Solder: B. Sealant:

1. T100: BiSn (Tmelt=138°C) 1. NS: No sealing (Standard)

2. T200: CuAgSn (Tmelt = 217°C) 2. SS: Silicone sealant

3. T240: SbSn (Tmelt =  $240^{\circ}$ C) 3. EPS: Epoxy sealant

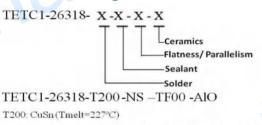
C. Ceramics: D. Ceramics Surface Options:

1. Alumina (Al<sub>2</sub>O<sub>3</sub>, white 96%) 1. Blank ceramics (not metalized)

## **Ordering Option**

Suffix	Thickness	Flatness/	Lead wire length(mm)		
	(mm)	Parallelism (mm)	Standard/Optional length		
TF	0:3.9±0.1	0:0.1/0.1	125±3/Specify		
TF	1: 3.9±0.05	1:0.05/0.05	125±3/Specify		
Eg. TF00: Thickness 3.9±0.1(mm) and Flatness 0.1/0.1(mm)					

## Naming for the Module

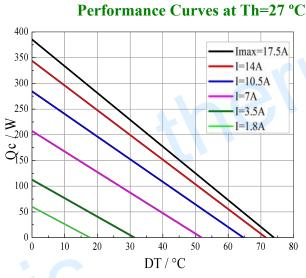


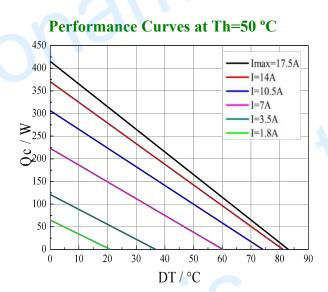
NS: No sealing AlO: Alumina (Al2O3, white 96%)
TF00: Thickness ±0.1(mm) and Flatness/Parallelism: 0.05/0.05 (mm)

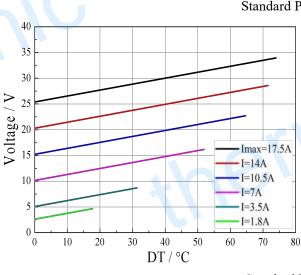
## **Operation Cautions**

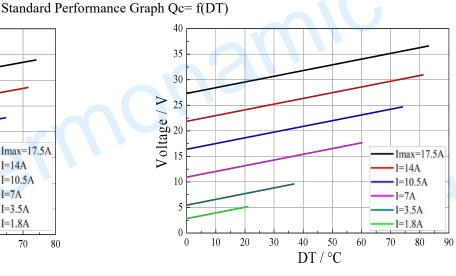
- Attach the cold side of module to the object to be cooled
- Attach the hot side of module to a heat radiator for heat dissipating
- Operation below I<sub>max</sub> or V<sub>max</sub>
- Work under DC

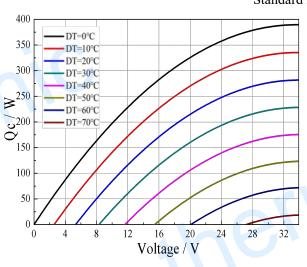
#### **Performance Curve**

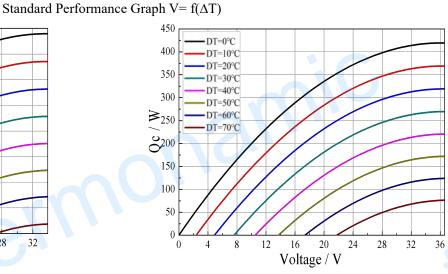




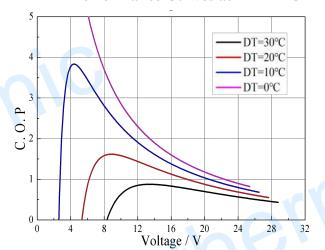




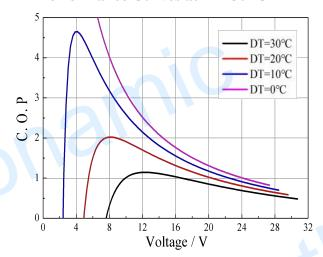




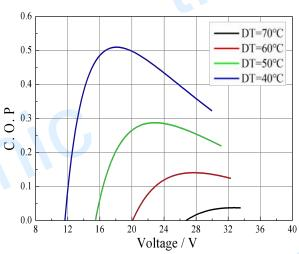


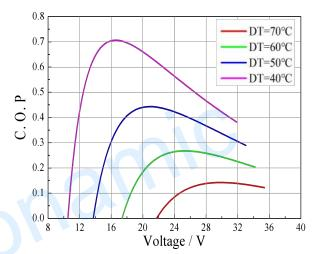


#### Performance Curves at Th=50 °C



Standard Performance Graph COP = f(V) of  $\Delta T$  ranged from 0 to 30 °C



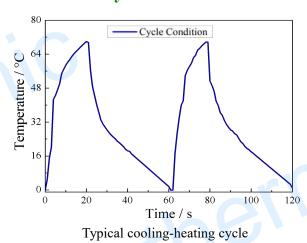


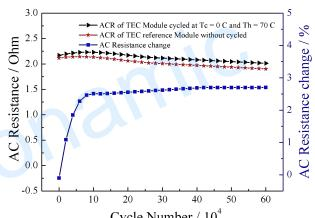
Standard Performance Graph COP = f(V) of  $\Delta T$  ranged from 40 to 60/70 °C

Remark: The coefficient of performance (COP) is the cooling power Qc/Input power (V × I).

A typical 127 couples module is fabricated by the unique "soft" process and has demonstrated that it only has 2.5% degrading after 300,000 thermal cycling. The below graphic shows that in beginning 120,000 cycles, it degrade about 2.5%, and then go on stable with very tiny degrading in further 380,000 thermal cycles. It is derived out that the modules can go over million thermal cycles.

# **TEC Thermal Cycle Lifetime Test On TETC1-12706**





Cycle Number / 10<sup>4</sup>
The Chart for AC Resistance and AC Resistance Changes

vs Cycle Number